BELL SYSTEM PRACTICES Plant Series

REPLACING PAGE ADDENDUM Filing Instructions:

- 1. REMOVE FROM THE SECTION THE PAGES NUMBERED THE SAME AS THOSE ATTACHED TO THIS PINK SHEET.
- 2. INSERT THE ATTACHED PAGES INTO THE SECTION IN THEIR PLACE.
- 3. PLACE THIS PINK SHEET AHEAD OF PAGE 1 OF THE SECTION.

ADDENDUM 030-360-801 Issue 1, February 1971 AT&TCo Standard

1-TYPE MESSAGE TICKETER PIECE-PART DATA AND REPLACEMENT PROCEDURES

1. GENERAL

1.001 This addendum supplements Section 030-360-801, Issue 1. The attached pages must be inserted in Section in accordance with filing instruction.

1.002 This addendum is issued to add two piece-part numbers to Fig. 6.

Attached:

Page 3 dated February 1971, Reissued Page 4 dated February 1971, Revised

2. PIECE-PART DATA

The following changes apply to Part 2 of this section.

- (a) Fig. 6—Piece-part TP-101629, Feed Pawl, added.
- (b) Fig. 6—Piece-part TP-101637, Spacer Pawl, added.




Fig. 3—Motor (without external thrust bracket)




Fig. 4—Motor (with external thrust bracket) (earlier model)

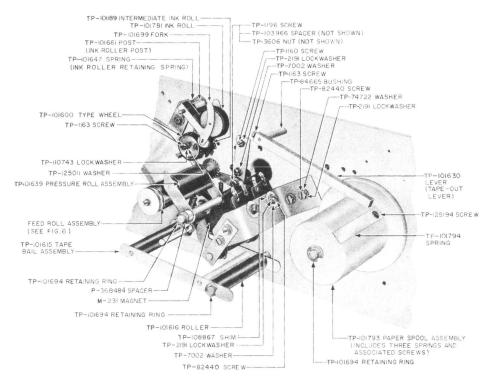


Fig. 5—Printing Mechanism (top view)

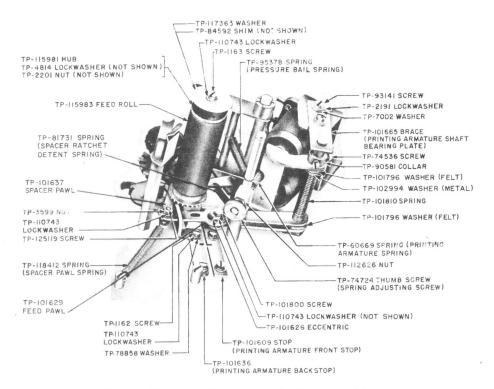


Fig. 6—₱Printing Mechanism (bottom view)♠

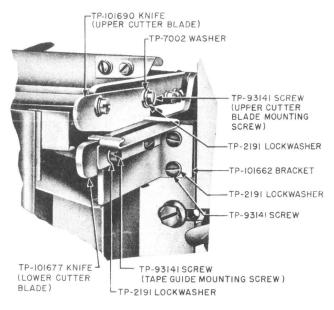


Fig. 7—Cutter Blade and Tape Guide