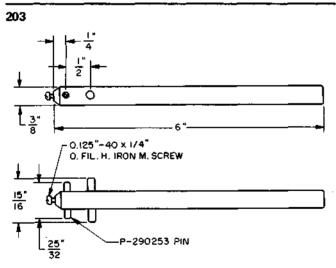
TOOLS

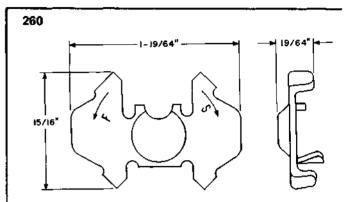
HOLDERS I - DESCRIPTION

1. GENERAL

- 1.01 This section covers coded Bell System holder tools.
- 1.02 When this section is reissued, the reason for reissue will be listed in this paragraph.
- 1.03 The information contained in this section supersedes the corresponding information in Sections 074-103-101, 074-106-101, 074-110-101, 074-114-101, 074-118-101, 074-121-101, 074-126-101, 074-128-101, 074-132-101, 074-134-101, and 074-135-101.
- 1.04 See tool index for another Holder practice.
- 1.05 For tools with similar functions, see Insulators, Section 074-226-122; Lifter, Spring, Section 074-235-115; Separators, Section 074-256-128; Spacers, Section 074-257-107; and Spreaders, Section 074-257-114.



Index wheel holder. For use on A- and B-type sequence switches and 155A and 157-type interrupters.

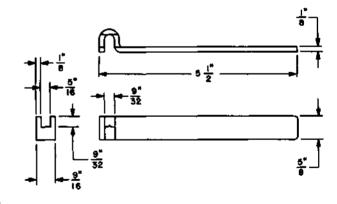


Dial governor holder. For use in holding rotating parts of 2-, 4-, and 5-type dial governors stationary when adjusting them for speed.

265C

See Contact Burnisher Holder, Section 074-217-110.

329



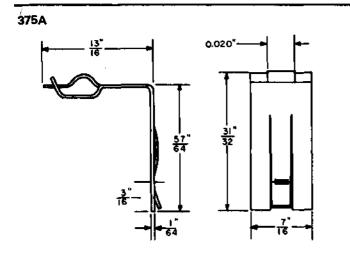
Guide holder. For use in adjusting 1-type guides.

373D

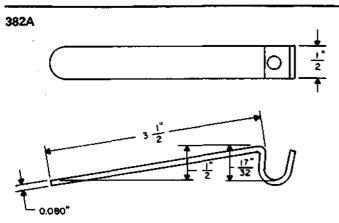
See Contact Burnisher Holder, Section 074-217-110.

NOTICE

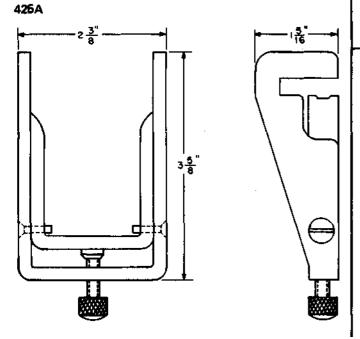
Not for use or disclosure outside the Bell System except under written agreement



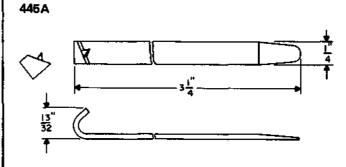
Make-busy plug and trouble ticket holder. For use on 197- and 198-type switches.



Trip rod holder. For use on 4- and 14-type trip rods.

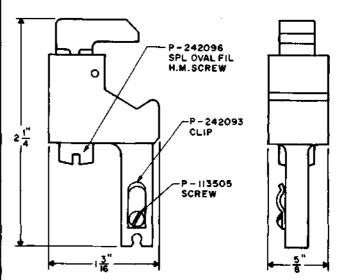


Selector holder. For use on 200- and 206-type selectors which are nonrigidly mounted.

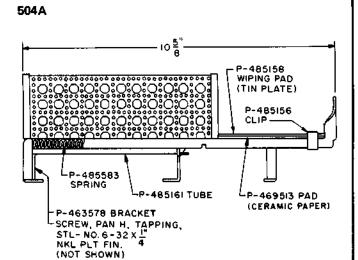


Dial card holder tool. For use on 2-, 4- and 5-type dials.

449A

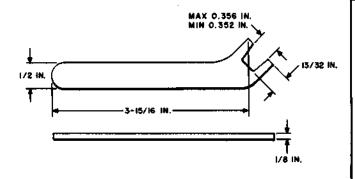


Cord holding detail. Replaces cord holding detail R-1648, detail 2. For use on vertical drive shafts.



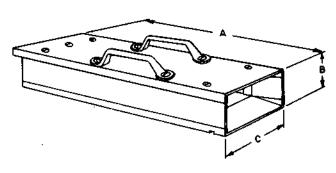
Soldering copper holder. Designed to clamp on rolling ladder steps. May also be used with ED-92008-01 mounting bracket or on a flat surface. See the 721A tool for adapter which may be added to this tool for holding KS-14440 and KS-16346 soldering coppers. This adapter cannot be used with KS-8740 soldering copper. Also see Rest, Copper, Soldering, Section 074-253-130. For general use.

536B



Selecting bar holder. Replaces the 536A tool. For use on 300-, 304-, 314-, 324-, and similar-type switches.



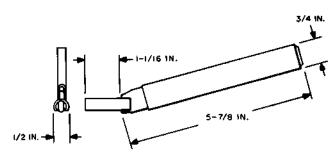


Guard and holder.

HOLDER	DIMENSIONS (INCHES)		
	A	В	C
586A 586B	6-7/8 6-7/8	1-5/16 2-1/8	2-1/2 2-7/8

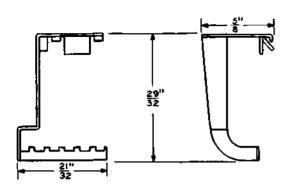
The 586A tool forms a part of the 1004B tool kit and is the guard and holder for the 577A tool. The 586B tool forms a part of the 1013A tool kit and is the guard and holder for the 577C and 577D tools of the 636A tool. With the exception of a center partition, this tool is similar to the 586A tool.

612A



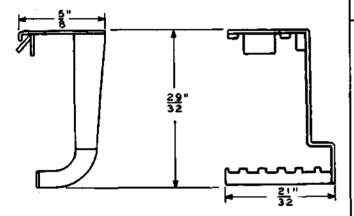
Relay core holder. For use on U-, UA-, and Y-type relays having hinge pin-type armature suspension.

629A



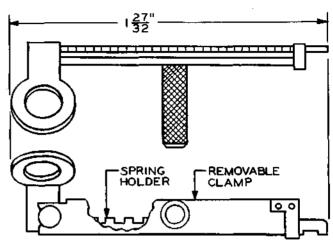
Spring holder. For use in holding the upper group of movable break contact springs on AF-, AG- and AJ-type relays during removal of the card from the relay.

629B



Spring holder. For use in holding the lower group of movable break contact springs on AF-, AG- and AJ-type relays during removal of the card from the relay.

630A



Spring holder and removable clamp. For use in holding movable make contact springs in positions 1 through 12 on AF-, AG-, and AJ-type relays during removal of the card from the relay.