SECTION 463-800-900SW Issue A, September, 1973 SW. Bell Tel. Co.

WIDE AREA TELECOMMUNICATIONS SERVICE MESSAGE REGISTERS AND TIME METERS CONNECTIONS

1. GENERAL

1.01 This Section is issued to provide descriptive information concerning the installation of off hook time meters and peg count registers on inward and outward WATS lines.

1.02 This Section shows the circuit diagram and connections (Exhibit 1 and 2) for WATS meters (USOC code - MQW) and WATS registers (USOC code - W7G).

1.03 This Section outlines installation of message registers and time meters for termination in standard telephone instruments or in Centrex or PBX systems.

2. WATS REGISTER (PEG COUNT)

2.01 This arrangement consists of a register and associated equipment located at the customer premise and used to count calls attempted on a per line and/or per station basis for inward or outward WATS. The WATS line can terminate in a standard telephone set or in a Centrex or PBX system.

- 2.02 The provision of this arrangement is specified on the service order as USOC code "W7G".
- 2.03 The circuit drawing and wiring diagram is shown in Exhibit 1.
- 2.04 The equipment required for this arrangement is as follows:
 - (a) 18D KTU

- (b) 14E Non-resettable Peg Count Register
- (c) 15A Resettable Peg Count Register
- (d) 105C Apparatus Box
- (e) H909-639 Register Cabinet Desk Top.

3. WATS METER (OFF HOOK TIME)

3.01 This arrangement consists of a register and associated equipment located at the customer premise and used to record elapsed time (off hook) on a per line and/or per station basis for inward or outward WATS. The WATS line can terminate in a standard telephone set or in a Centrex or PBX system.

- 3.02 The provision of this arrangement is specified on the service order as USOC code "MQW".
- 3.03 The circuit drawing and wiring diagram is shown in Exhibit 2.
- 3.04 The equipment required for this arrangement is as follows:
 - (a) 18D KTU
 - (b) Cramer Timer #636Y L100-AA-24VAC or equivalent
 - (c) 105 Apparatus Box
 - (d) 24 Volt AC Power Supply Jefferson Transformer #231-101 or equivalent
 - (e) Custom made Register Cabinet for desk top

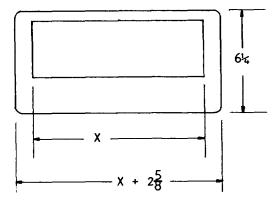
4. ORDERING INFORMATION

4.01 These items should be ordered on Form S-6265 thru Western Electric Company as follows:

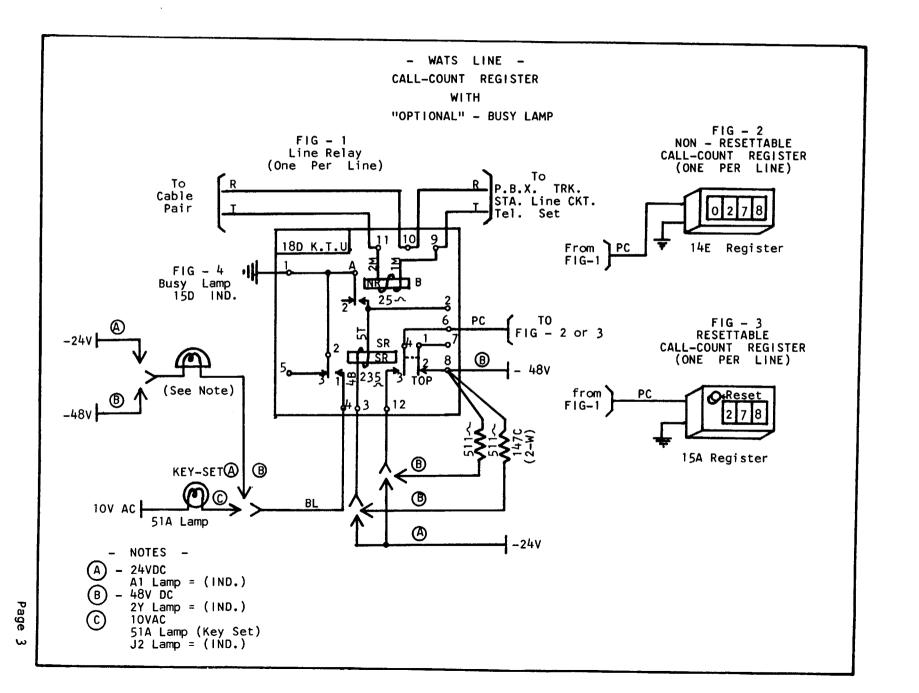
- (Quantity) Timer, Cramer, #636Y-L100-AA-24VAC
- (Quantity) Transformer, Jefferson, #231-101
- (Quantity) Cabinet, Register, Custom Made, GB7021-X. Drill face plate for (quantity) timers

<u>NOTE</u>: This sketch is a guide in ordering custom cabinets. "X" would indicate the length in inches and <u>must</u> be specified when ordering.

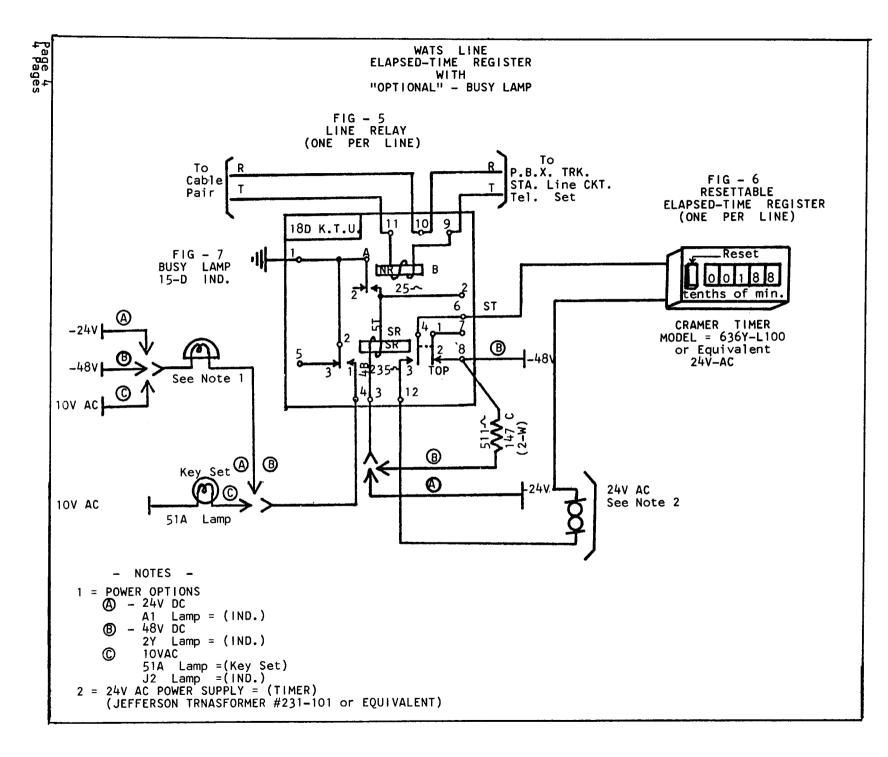
(X=3" times (quantity) timers)



4.02 All other pieces of apparatus should be ordered through normal supply channels.



)





SECTION 463-800-900SW

)

*المحمد و التي*اري. المحمد و التيارية