# DIAL MOUNTING AND DIAL ADAPTERS

#### 1. GENERAL

- **1.01** This section contains identification information for dial mountings and dial adapters.
- **1.02** This section is reissued to:
  - Revise dial codes

• Delete 52C and 56A dial adapters and reference to 5-type dials.

# 2. IDENTIFICATION

2.01 Tables A and B describe and show uses of various dial mountings and adapters. All dial mounting screws are furnished with the dial adapters.

### TABLE A

CODE NO.		US	ED WITH		
	DESCRIPTION	TYPE DIAL	DIAL ADAPTER	REMARKS	
30A	DA A black bell-shaped metal mounting.			Part of the 32A, 39A, and 40A dial mountings (Fig. 1, 2, and 3).	
32A	Consists of a 30A mounting and a black metal base (Fig. 1).			For mounting a dial on a vertical surface.	
34D	A black metal detachable mounting	52D or 6*† 52D and 64A			
39A-03 A&M Only	An assembly of a 30A mounting, 52D dial adapter, and an offset pedestal (Fig. 2).			Used with C1 handset mounting. P. of 201-type hand telephone set. Ma be rotated to position dial with respect to the user.	
40A	An assembly of a 30A mounting, 52D dial adapter, and a metal bracket (Fig. 3).			Used with the 42A key equipment. Arranged for fastening to the under- side of desk top overhang.	
43A	Consists of a metal housing, removable backplate, and base (Fig. 4).	6†	None	Used with G-type handset mounting. Part of 211-, 212-, and 213-type hand telephone sets. May be rotated and tilted to position dial with respect to the user.	
44A (MD)	A black plastic detachable mounting provided with a 59B dial adapter.	6*†	59B and 64A	Part of the 6044A mounting. Holds dial at $37^{\circ}$ angle. Replaced by 44B-03 mounting.	
44 <b>B</b> -03	A black plastic detachable mounting provided with a 59B dial adapter.	6†	59B	······································	
44B-43	A gray-beige plastic detachable mounting provided with a 59C dial adapter.	6†	59C	Part of the 6044B-03 mounting (Fig. 16). Holds dial at 37° angle.	
44B-45	Consists of a gray-green plastic frame with five contact springs, five screw terminals, and a 59C dial adapter.	6EA, FA,PA	59C	Used in 6044B-45 dial mounting as part of private service systems asso- ciated with JCSAN/COPAN networks.	

#### **DIAL MOUNTINGS**

# NOTICE

Not for use or disclosure outside the Bell System except under written agreement

Printed in U.S.A.

# ♦ TABLE A (Contd) ♦

# DIAL MOUNTINGS

CODE NO.		USED WITH			
	DESCRIPTION	TYPE DIAL	DIAL ADAPTER	REMARKS	
44C-03	A black plastic detachable mounting provided with a 59B dial adapter.	6†	5 <b>9B</b>	Part of the 6044C-03 mounting (Fig. 17). Holds dial at $37^{\circ}$ angle.	
45A	A gray metal mounting provided with a 59C dial adapter (Fig. 5).	6EA-41	59C	For mounting dial at 45 <sup>°</sup> angle on a 520-type PBX switchboard.	
46A-03	Consists of a black plastic housing, adapter, and terminal block (Fig. 6).	9KA 9K(MD) 7K(MD)	None	For mounting dial at $24^{\circ}$ angle on modular telephone panels. Adapter may be mounted in the housing in any one of eight positions.	
46A-58	Consists of a molded white plastic housing, adapter and terminal block (Fig. 6).	9KA 9K(MD) 7G(MD)	None		
47A	Consists of a formed metal adapter equipped with a 59B dial adapter (Fig. 7).	6JA-41	59 <b>B</b>	For mounting dial flush on modular telephone panels.	
48A	Consists of a formed metal adapter equipped with a terminal strip (Fig. 8).	9HA 9H(MD) 7H(MD)	None		
50A (MD)	Consists of a bracket and a housing. Available in black (-03) or gray-beige (-43) (Fig. 9).	25K3(MD)	None	For mounting a 25K3 TOUCH- TONE® dial on a PBX switchboard. Replaced by 50C mounting.	
50 <b>B</b>	Consists of a base assembly and a housing. Available in black(03) or gray-beige (-43) (Fig. 10).	66D3A	None	For mounting a 66D3A TOUCH- TONE dial on a PBX switchboard.	
50C	Consists of a bracket and a housing. Available in black (-03) or gray-beige (-43) (Fig. 11).	35H3A	None	For mounting a 35H3A TOUCH- TONE dial on a PBX switchboard. Replaces 50A mounting.	
51A	Consists of a housing, a faceplate, a terminal board assembly and a dial		None	For mounting 25-type 10-button, TOUCH-TONE dials. The mounting is arranged for $24^{\circ}$ dial mounting and can be mounted in any of eight positions. Used primarily on special installations of telephone station apparatus. Replaced by 51B mounting.	
51 <b>B</b>	Consists of a housing, a terminal block assembly, a dial mounting bracket, and a faceplate. Available in black (-03) and white (-58) (Fig. 13).	35- Туре	None	For mounting 35-type 12-button, TOUCH-TONE dials. The mounting is arranged for 24° dial mounting and can be mounted in any of eight positions. Used primarily on special installations of telephone apparatus. Replaces the 51A mounting.	

### ♦ TABLE A (Contd) ♦

DIAL MOONTING	DIAL	MOUNT	INGS
---------------	------	-------	------

CODE	DESCRIPTION	USED WITH		REMARKS
NO.	DESCRIPTION	TYPE DIAL	DIAL ADAPTER	newAnks
52A-03	Consists of a faceplate, housing ter- minal block assembly, neck, base and 7 dial brackets. Furnished with screws for mounting the dial and mounting. Color: Black (-03) (Fig. 14).	35A3A, 35Y3A, 35C3A, or 35AF3A	None	Has a removable faceplate providing access to the dial. It is intended for use with G-type handset mountings and is arranged to mount at various angles with respect to the vertical in steps of 15 degrees up to a maximum of 45 degrees. Can be rotated and locked in one of twelve positions in 30-degree intervals.
6000D	An assembly of a 34D dial mounting. 25B connecting block, D5AH cord, and appropriate dial adapters (Fig. 15).		52D and 64A	For mounting dial at 20 <sup>°</sup> angle on telephone switchboard.
6044A (MD)	An assembly of a 44A dial mounting, 25B connecting block, D5AD cord, and appropriate dial adapters.	6* 🕆	59B and 64A	For mounting dial at 37° angle on telephone switchboard. Replaced by 6044B mounting.
6044 <b>B</b> -03	An assembly of a 44B-03 dial mounting, 59B dial adapter, 25B connecting block, and D5AH cord (Fig. 16). Color: Black (-03)	6* †	59B	For mounting dial at $37^{\circ}$ angle on telephone switchboard.
6044 <b>B-</b> 43	An assemnly of a 44B-43 dial mounting, 59C dial adapter, 25B connecting block, and D5AH cord. Color: Gray-Beige (-43).			For mounting dial at 37° angle on 608A PBX switchboard.
6044 <b>B</b> -45	An assembly of a 44B-45 dial mounting, 59C dial adapter, 25B connecting block, and D5AH cord. Color: Gray-Green (-45).	6† primarily on private service associated with JCSAN/CC		For mounting dial 37° angle. Used primarily on private service systems associated with JCSAN/COPAN net- works at Air Force installations.
6044C-03	An assembly of a 44C-03 dial mounting, 59B dial adapter, 25C connecting block, and D5AJ cord (Fig. 17).		59B	For mounting dial at 37° angle on 555-type PBX switchboards and 6A order turrets.
6044D-03	An assembly of a 44D-03 dial mounting, 59D dial adapter, 25D connecting block, and D6AE cord (Fig. 18).	6JA 6KA 6LA	59D	For mounting dial at 37° angle. Used primarily on 1S Automatic Call Distributors, 4A key equipment, and PBX installations.

\* When a 6-type dial is used with an adapter, the longer screws which come with the 64A dial adapter are needed.

† Including both single-lettered (MD) and new double-lettered dials.

### TABLE B

.

i

# DIAL ADAPTERS

	USED WITH			
CODE DESCRIPTION	TYPE DIAL	DIAL MOUNTING	REMARKS	
No. 52D (See Fig. 2, 3, 15)	6*	30A 32A 34D 39A-03 40A 6000D	Replaces 52B and C adapters. The 64A adapter must be used with the 6-type dial.	
No. 56B (See Fig. 19)			Used on 300-, 320-, 325-, and 525-type telephone sets. Includes nuts for attaching the 147B numberplate. The 58A dial adapter must be used on the 300- and 325-type telephone sets.	
<b>No.</b> 58A (See Fig. 19)			Used with 56B adapter on the 300-, 325-, and 525-type telephone sets. Includes screws, nuts, and washers necessary for mounting.	
No. 59A Soft Rubber Gasket	6*	None	Used with 300-, 400-, 5300-, and 5400-type telephone sets.	
No. 59B Soft Rubber Gasket (See Fig. 7, 16, & 17)	6*	44A 44B-03 44C-03 47A 6044A 6044B-03 6044C-03	Also part of the 62B dial adapter. Color: Black (-03)	
No. 59C Soft Rubber Gasket	6*	44B-43 44B-45 45A 6044B-43 6044B-45	Used to mount a 6-type dial on 44B-43, 44B-45, 45A, 6044B-43, and 6044B-45 dial mountings. Color: Gray (-52)	
No. 59D Soft Rubber Gasket (See Fig. 18)	6JA 6KA 6LA	6044D-03	Used to mount 6JA, 6KA, and 6LA dials on a 6044D-03 dial mounting color: Black (-03)	
No. 62B	6*	6000J	Replaces 62A adapter. Used on the 6000J dial mounting.	

Page 4

### TABLE B (Contd)

DIAL	ADAPTERS	3
------	----------	---

	USED WITH			
CODE DESCRIPTION	TYPE DIAL	DIAL MOUNTING	REMARKS	
No. 63A-03 (See Fig. 20 and Note)		None	Replaces 56A adapter for coin collector use. Used with 158B numberplate. Designed to eliminate the need of coin deflectors. Also available in green (-51) and light beige (-60).	
No. 64A Plastic Spacer Ring (See Fig. 2, 3, & 15)	6*	30A 32A 39A-03 40A 6000D 6044A 44A	Used to mount the 6-type dial on 30A, 32A, 39A-03, 40A, 44A, 6000D, and 6044A dial mountings.	

*Note:* The 63A adapter now has larger holes to fit larger studs on the 158B numberplate. The redesigned 63A is identified by a 1/8-inch round projection or depression adjacent to the code number. The 63A adapter with the larger holes must be used with the 158B numberplate having the larger studs.

\*Including both single-lettered (MD) and new double-lettered dials.

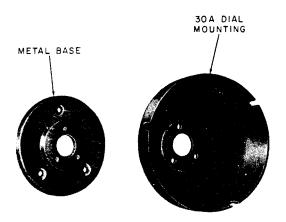
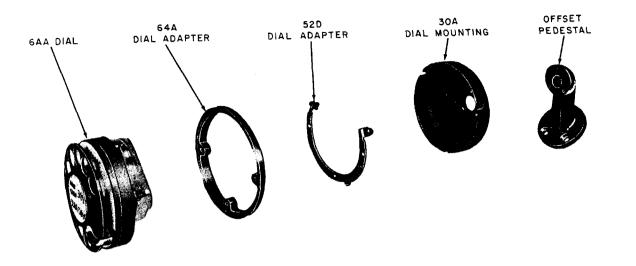


Fig. 1—32A Dial Mounting





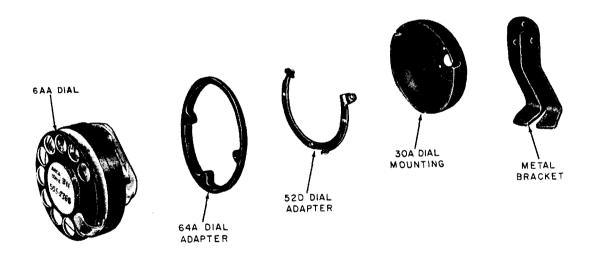


Fig. 3—♦40A Dial Mounting and Associated Dial∉


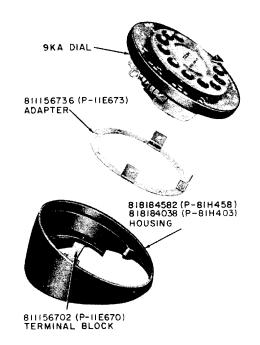


Fig. 4-043A Dial Mounting and Associated Dial





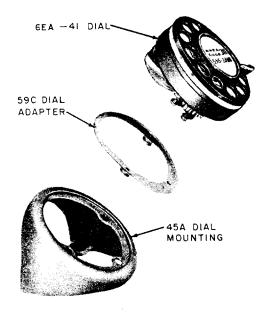


Fig. 5—♦45A Dial Mounting and Associated Dial€

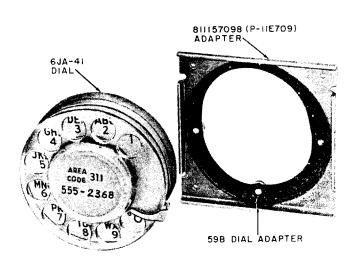


Fig. 7—♦47A Dial Mounting and Associated Dial♦

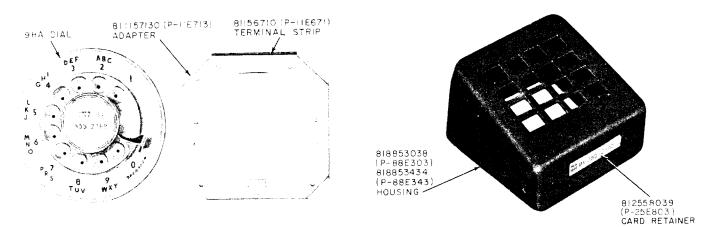
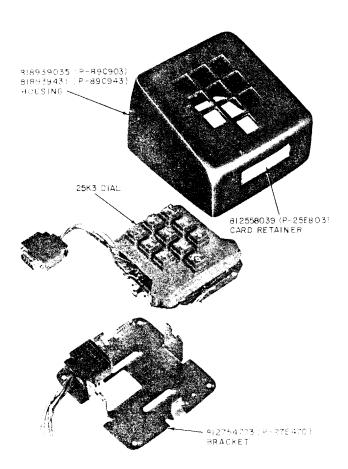
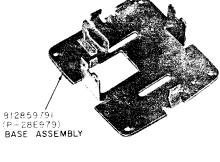


Fig. 8—₱48A Dial Mounting and Associated Dial♦





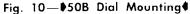


Fig. 9—₱50A Dial Mounting and Associated Dial♥

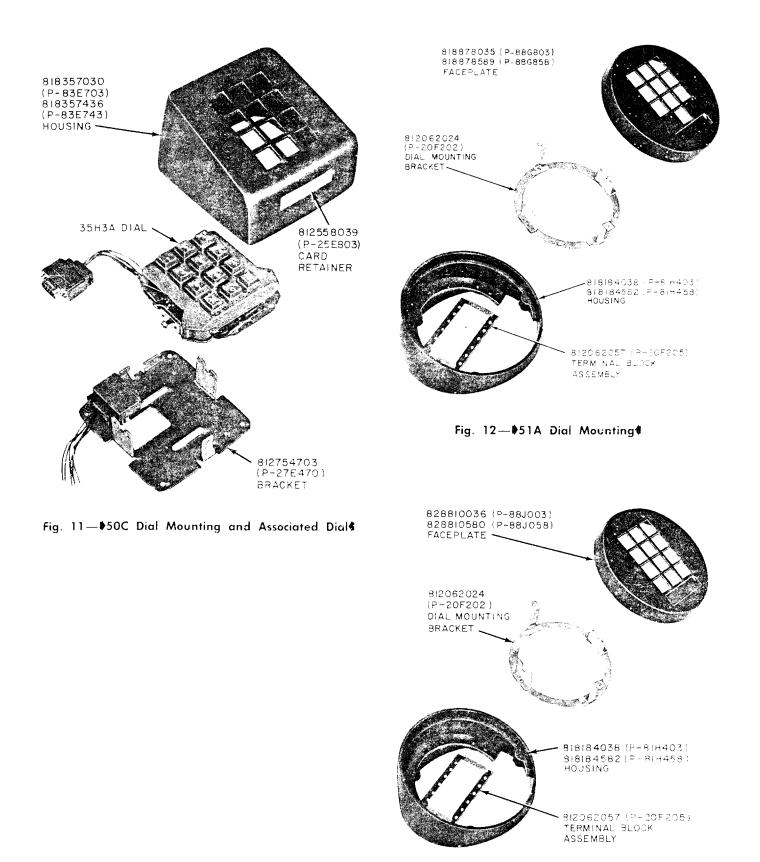


Fig. 13---♦51B Dial Mounting♦

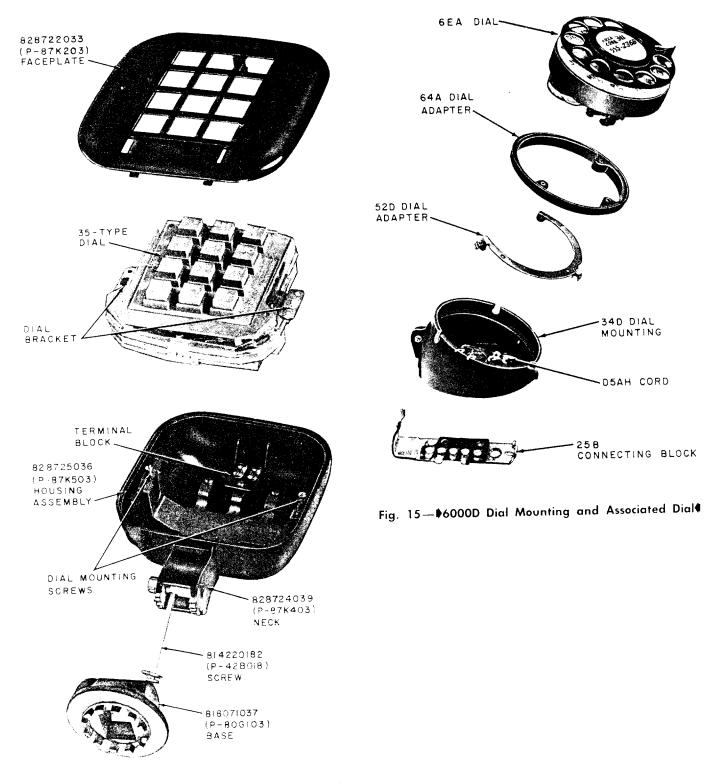


Fig. 14—♦52A Dial Mounting and Associated Dial€

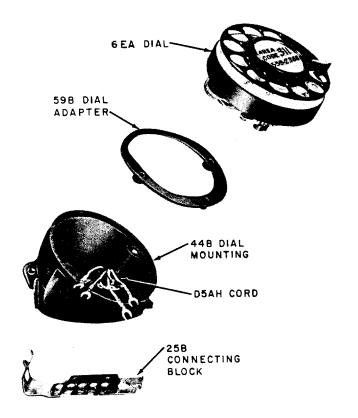


Fig. 16—♦6044B-03 Dial Mounting and Associated Dial♥

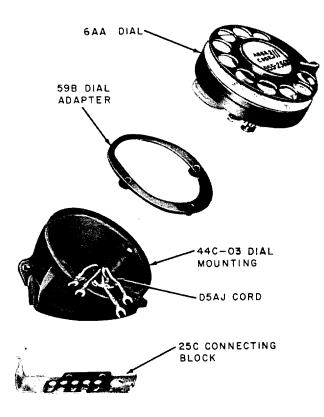


Fig. 17—♦6044C-03 Dial Mounting and Associated Dial♥

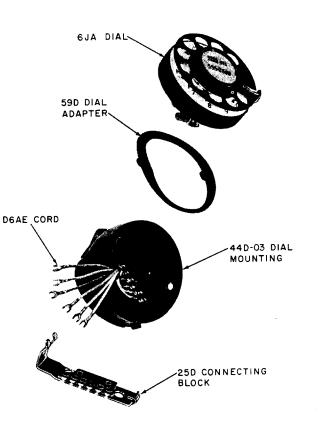


Fig. 18—₱6044D-03 Dial Mounting and Associated Dial♥

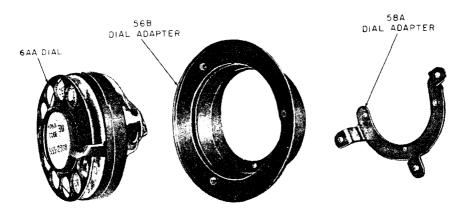


Fig. 19—\$56B and 58A Dial Adapters and Associated Dials




Fig. 20—63A Dial Adapter